Syllabus

This is a single, concatenated file, suitable for printing or saving as a PDF for offline viewing. Please note that some animations or images may not work.

Course Description

This <u>module</u> is also available as a concatenated page, suitable for printing or saving as a PDF for offline viewing.

MET CS625

Business Data Communication and Networks

Computer networks dominate today's information technologies and are essential for a business to compete in the global marketplace. This course is intended to provide you with knowledge and understanding of basic concepts of data communication in business environments as well as of computer networks and protocols. The material will be presented in the context of the Internet reference model, with particular focus on the network, transport, and application layers. Frequently used protocols are presented, which illustrate concepts and provide insight into practical networks. Examples include widely used network protocols, such as the TCP/IP suite. Those who have completed the course will have the basic knowledge of computer networks and data communications.

Course Overview

This course begins with a brief history of communications, information systems, and the Internet in order to help the student understand the evolution of different network models and current standards. Application architectures, and their relevance to specific network-based applications—such as the Web, email, ftp, telnet, and IM—are presented. The Physical Layer is presented in the form of basic data communications concepts over both wired and wireless transmission media. Data Link layer responsibilities including media access, error control, data link protocols, and transmission efficiency are covered. The basic functions of the Network and Transport layers are explained in context of design issues, addressing, routing, and internetworking. The TCP/IP suite of protocols is used for an in-depth example. LANs are covered in detail including components, Ethernet, design, and performance. Wireless networks including Wi-Fi, WiMAX, Bluetooth, and best practices in WLAN design are then presented. Networks are covered in depth in order to address the needs of an enterprise backbone, including components, architectures, virtual LANs, technologies, and best practices in design. Moving from the local area networking environment, metropolitan and wide area

networking technologies are covered. The course then concludes with significant coverage of network security, network design, and network management.

Technical Notes

The table of contents expands and contracts (+/- sign) and may conceal some pages. To avoid missing content pages, you are advised to use the next/previous page icons in the top right corner of the learning modules.

This course requires you to access files such as word documents, PDFs, and/or media files. These files may open in your browser or be downloaded as files, depending on the settings of your browser.

Course Objectives

The course will enable you to:

- Understand the role of network layering, the Internet Layer Model, and current standards
- Understand the major application architectures and applications that follow them
- Be familiar with the different types of network circuits and media, as well as understand how analog/digital data is transmitted with analog/digital signals
- Understand how communication is done reliably
- Understand how messages are moved from end to end via routers
- Understand LAN and WLAN technologies and be able to design a LAN and a WLAN
- Understand enterprise LAN technologies, including backbones, ATM, gigabit Ethernet
- · Understand circuit switched, dedicated circuit, and packet switched services
- Understand the overall design of the Internet and access technologies
- Understand network security, design, and management issues

Learning Outcomes

By successfully completing this course you will be able to:

- Use and understand networking terminology
- · Be able to design a small network
- Choose a networking technology suitable to solve a business problem
- · Successfully communicate with networking professionals
- · Apply basic network and security management techniques
- · Understand and evaluate new networking technologies
- Be able to advance your knowledge of networking by taking additional courses or self study

Course Instructor

Professor Lou Chitkushev, Ph.D.

Computer Science Department
Boston University Metropolitan College
808 Commonwealth Ave
Boston, MA 02215



Dr. Lubomir (Lou) Chitkushev is Associate Professor of Computer Science, Director of Health Informatics and Health Sciences, and Associate Dean for Academic Affairs at Boston University Metropolitan College, He served as the Chairman of the Computer Science Department from 2006 until 2013.

Professor Chitkushev is a co-founder and Associate Director of The Center for Reliable Information Systems and Cyber Security (RISCS) at Boston University which promotes and coordinates research on reliable and secure computational systems and infrastructure and information assurance education.

He is also a founding member of the RINA Research Lab at Boston University which pioneered the Recursive Inter-Network Architecture (RINA), a novel scalable and secure architecture and its implementation on the Internet.

Prof. Chitkushev was part of the team which established Boston University as a National Center of Academic Excellence in Information Assurance Education and Research by the National Security Agency and US Department of Homeland Security.

Throughout his career Dr. Chitkushev has taught and made academic contributions in the areas of data communications, advanced Internet technologies, medical informatics, and network security. He has served on international telecom standard bodies and as a research proposal reviewer for the NSF.

Course Materials and Resources

Required Course Materials


Fitzgerald, J., Dennis, A., & Durcikova, A. (2014). *Business data communications and networking* (12th ed.). Hoboken, NJ: John Wiley & Sons. ISBN 9781118891681.

This textbook can be purchased from <u>Barnes and Noble at Boston University.</u> This course does *not* require you to have access to any premium content or access cards from the textbook. We rely only

on the standard textbook content itself, so it is possible for you to obtain a used copy or an electronic copy if you are interested.

Boston University Library Information

Boston University has created a set of videos to help orient you to the online resources at your disposal. An introduction to the series is below:



All of the videos in the series are available on the Online Library Resources page, which is also accessible from the Campus Bookmarks section of your Online Campus Dashboard. Please feel free to make use of them.

As Boston University students, you have full access to the BU Library. From any computer, you can gain access to anything at the library that is electronically formatted. To connect to the library, use the link http://www.bu.edu/library. You may use the library's content whether you are connected through your online course or not, by confirming your status as a BU community member using your Kerberos password.

Once in the library system, you can use the links under "Resources" and "Collections" to find databases, eJournals, and eBooks, as well as search the library by subject. Some other useful links follow:

Go to http://www.bu.edu/library/research/collections to access eBooks and eJournals directly.

If you have questions about library resources, go to http://www.bu.edu/library/help/ask-a-librarian to email the library or use the live-chat feature.

To locate course eReserves, go to http://www.bu.edu/library/services/reserves.

Please note that you are not to post attachments of the required or other readings in the water cooler or other areas of the course, as it is an infringement on copyright laws and department policy. All students have access to the library system and will need to develop research skills that include how to find articles through library systems and databases.

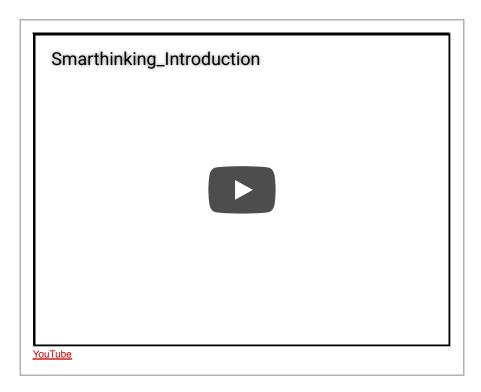
Free Tutoring Service



Free online tutoring with SMARTHINKING is available to BU online students for the duration of their courses. The tutors do not rewrite assignments, but instead teach students how to improve their skills in the following areas:

writing, math, sciences, business, ESL, and Word/Excel/PowerPoint.

You can log in directly to SMARTHINKING from Online Campus by using the link in the left-hand navigation menu of your course.



Please Note

SMARTHINKING may be used only for current Boston University online courses and career services. Use of this service for purposes other than current coursework or career services may result in deactivation of your SMARTHINKING account.

Study Guide

The following material is collected here for your convenience. The study guides can also be accessed at the beginning of each weekly lecture.

Live Classroom Sessions

There will be synchronous Live Classroom sessions scheduled on Tuesdays (7:30 PM to 9:30 PM Eastern Time) and Saturdays (10 AM to 11 AM Eastern Time), for six weeks starting from the first day of the course. Additional sessions may be announced during the course. These sessions will be archived for further viewing. In order to participate in these discussions or to access the archived sessions, you will need to go to the Live Classrooms/Offices links.

Module 1 Study Guide and Deliverables

Readings: Online lecture material plus the

following chapters from the

textbook: Chapter 1 - Introduction

to Networking; Chapter 2 -

Application Layer; Chapter 3 -

Physical Layer

Assignments: Concepts Assignment 1 and Lab 1

due Tuesday, May 15 at 6:00 am

ΕT

Assessments: Quiz 1 due Tuesday, May 15 at

6:00 am ET

Live Thursday, May 10 from 7:30 pm to

Classrooms: 9:30 pm ET

Module 2 Study Guide and Deliverables

Readings: Online lecture material plus the

following chapters from the textbook: Chapter 4 - Data Link Layer; Chapter 5 - Network and

Transport Layers

Assignments: Concepts Assignment 2 and Lab 2

due Tuesday, May 22 at 6:00 am

ΕT

Assessments: Quiz 2 due Tuesday, May 22 at

6:00 am ET

Live Thursday, May 17 from 7:30 pm to

Classrooms: 9:30 pm ET

Module 3 Study Guide and Deliverables

Readings: Online lecture material plus the

following chapters from the textbook: Chapter 6 - Network Design; Chapter 7 - Wired and Wireless Local Area Networks

Assignments: Concepts Assignment 3 and Lab 3

due Tuesday, May 29 at 6:00 am

ET

Assessments: Quiz 3 due Tuesday, May 29 at

6:00 am ET

Live Thursday, May 24 from 7:30 pm to

Classrooms: 9:30 pm ET

Module 4 Study Guide and Deliverables

Readings: Online lecture material plus the

following chapters from the

textbook: Chapter 8 - Backbone Networks; Chapter 9 - Wide Area

Networks

Assignments: Concepts Assignment 4 and Lab 4

due Tuesday, June 5 at 6:00 am

ΕT

Assessments: Quiz 4 due Tuesday, June 5 at

6:00 am ET

Live Thursday, May 31 from 7:30 pm to

Classrooms: 9:30 pm ET

Module 5 Study Guide and Deliverables

Readings: Online lecture material plus the

following chapters from the textbook: Chapter 10 - The Internet; Chapter 11 - Network

Security

Assignments: Concepts Assignment 5 and Lab 5

due Tuesday, June 12 at 6:00 am

ΕT

Assessments: Quiz 5 due Tuesday, June 12 at

6:00 am ET

Live Thursday, June 7 from 7:30 pm to

Classrooms: 9:30 pm ET

Module 6 Study Guide and Deliverables

Readings: Online lecture material plus the

following chapters from the

textbook: Chapter 12 - Network

Management

Assignments: Concepts Assignment 6 and Lab 6

due Tuesday, June 19 at 6:00 am

ET

Assessments: Quiz 6 due Tuesday, June 19 at

6:00 am ET

Live Thursday, June 14 from 7:30 pm

Classrooms: to 9:30 pm ET

Final Exam Details

The Computer Science department requires that all final exams in the online program be proctored. Consequently, the Final Exam in this course will be proctored and available from **June 20 at 6:00 AM ET to June 23 at 11:59 PM ET**.

The exam is only accessible during the final exam period. You can access it from the Assessments section of the course. Your proctor will enter the password to start the exam. Please see the Final Exam Instructions in the Final Exam module for more information.

During the final exam, students are required to work independently without using any additional notes or material. Final is a closed-book exam so accessing online material, lecture notes, emails, discussion boards, chat features or any other online material during the exam is not permitted, and some features of the online course may be disabled.

Please note that student activity during the final exam is monitored and recorded in log files.

Accessing any online or other material during the final exam is a major violation of the course policy and can result in serious academic disciplinary actions.

You will receive a technical support hotline number before the start of the exam. Please bring this number with you to the exam.

Course Grading Information

Course Structure

The course is organized as a sequence of six main modules, plus a seventh module for the final exam. Each of the six main modules includes assigned textbook readings and online lectures in text, graphic, and video formats. You have an opportunity each week to participate in supplemental, synchronous Live Classroom sessions where you can interact with me and our lead facilitator; these live sessions are recorded if you are unable to attend the session. The first five modules include graded concepts assignments, labs, and quizzes, and the sixth module homework includes a graded quiz.

Grade Weighting

The following table summarizes the five kinds of graded items and the default percentage of grades determined by each of these kinds of graded items. Each of these graded items is explained below.

Deliverable	Weight
Concepts Assignments	25%
Labs	25%
Quizzes	20%
Final Exam	30%

Concepts Assignments

In each of the first five modules you will complete concepts assignments that help you solidify the concepts you have read in the textbook and online lectures. If you are stuck, and just can't complete part of an assignment, send what you have completed to your facilitator via Online Campus email asking for help. Your facilitator can then provide you with guidance in the areas where you are stuck, and return the partial assignment to you for further work.

Labs

In each of the first five modules you will complete hands-on labs that help you gain important technical skills in data communications and networking.

Quizzes

There is a review quiz in each of the first six modules. These review quizzes are primarily to help you prepare you for the module quizzes. When you finish a review quiz you will see the questions, your answer, the correct answers and tutorial material for each question, as well as grading rubrics for paragraph questions and references in the text. The review quizzes do not count in your grade. You can take the review quizzes at any time, as many times as you want.

There is one graded quiz in each of the first six modules. The results for your quiz will be released as soon as possible after the quiz closes. When the quizzes are released you will be able to see the questions, your answers, the correct answers, and tutorial material, just as in the review quizzes. Your professor releases the quiz results. Quizzes may be taken after the results have been released, with permission, but the scores on late quizzes do not count on your grade.

The Final Exam

Your final exam will be offered in the last week of the course. You will have three hours to complete it; there should be plenty of time. Your final exam will be proctored and you may use remote proctoring to take it at home, work, or elsewhere. If you live near to BU you may take it on campus as well. The intent of the final exam is to evaluate your mastery of the course material, so that if you learn the course material well, you will do well on the final exam.

Note that your overall final exam score will be released to you, but the questions and answers will not be released. This is to maintain the integrity of the final exam for concurrent and future online and on-campus runnings of this course.

Grading Structure

Your assignments, quizzes, term project, and final exam will be graded on a percentage basis. The following table summarizes typical correspondence of percentage grades and letter grades for individual graded items.

Letter Grade	Approximate percentage grade range	Grade Points
A	95–100	4.0
A-	90–94.9	3.7

B+	87–89.9	3.3
В	83–86.9	3.0
B-	80-82.9	2.7
C+	77–79.9	2.3
С	73–76.9	2.0
C-	70-72.9	1.7
D	60–69.9	1.0
F	0–59.9	0

Note that C is the lowest grade that satisfies degree requirements in graduate courses and that you need to maintain a grade point average of 3.0 or better to graduate. For more information, see the MSCIS Academic Policies online manual.

The percentage ranges above are approximate. Your letter grade is determined by your professor as the best overall measure of how well you have demonstrated that you understand the material, taking into separate consideration your performance in the quizzes, assignments, term project, and final exam. Additional grading criteria include any substantial difference in your performance on the proctored final exam and the general trend of your scores over the term.

How We Help You Succeed

We on the teaching team are eager to see you learn and succeed in the course. We treat each person with respect and professionalism, work hard to give everyone a great learning experience, and strive to be fair to everyone in the course. To these ends, the following describes how we structure the course to best help you.

Getting Help

The teaching team is here to help you. We are happy to answer your questions about the course material, course administration, course structure, and where to find the material for specific assignment and lab problems. We have an Ask the Facilitators forum monitored by all facilitators where you may ask questions. We have many live sessions that help explain the material and give you a chance to ask questions in real-time. If you find that something is not covered in the material adequately, ask away! We are happy to help.

We do follow a policy whereby all items you submit (assignments, labs, quizzes, projects, and so on) must be

authored by you. Facilitators do not provide solutions before submission. We do however offer live sessions with problems similar to the assignments and labs, and show you step-by-step how to solve them.

Researching

We strive to provide you many resources in the course, so that course materials provide for the bulk of your research. This includes the textbook, online lectures, live sessions, email communications, and your questions in the forum. You are free to use quality external sources as needed to fill in extra details. We do follow a policy that research should not include submissions from current or prior students on the same assignment or lab. We want each person in the course to go through the healthy struggle of answering each question, for the sake of learning, and do not want anyone to bypass the learning process by copying from others.

Including Others' Material

While most of your work will be written in your own words, it is reasonable to include others' work where it provides benefit. While we ask that there be a clear delineation between your own work and others' work through citations (such as APA style citations), we do not expect you to cite everything you write. It is only necessary to cite information that is not common knowledge in the field, or when you use verbatim quotes from others' material.

Interacting With Your Facilitator

Your facilitator is here to help you. We carefully select facilitators based upon their academic and industry experience, as well as their ability to positively interact with students. We also continually vet facilitators based upon feedback in course evaluations. Many of our facilitators have years of experience and a proven track record.

We follow a policy where each person in the course is assigned to a facilitator through a random assignment process, to help ensure fairness. We want to give you the best experience possible in the course, so if despite our efforts and process your facilitator engages in what you see as misconduct, please let the course instructor know. While course enrollees are not able to switch facilitators upon request, your instructor will work with you to remedy the situation in other ways.

Review Of Your Submissions

Your facilitator uses a grading rubric in combination with course and field experience to thoughtfully assign each item a fair and objective grade. The grades are calculated carefully with a grading rubric developed by the instructor and vetted over time, and this is combined with the course and field experience of your facilitator. Due to their experience, facilitators will see both areas needing improvement and areas the exhibit excellence in most submissions. You will receive feedback on both. We instruct facilitators to be respectful

and kind in their words, and to accurately point out both areas. Dialoging about the review of your submissions is a great way to learn what worked well and what could be improved, and this is encouraged. Your facilitator is happy to further explain their comments and the reason for a grade determination, should something be unclear.

To be fair to all, the same grading process is used for every person in every group. Facilitators are not allowed to negotiate grades individually (unless something is really off, of course).

Submission Schedule

To keep the course running smoothly for everyone, we have a schedule of when assignments, labs, quizzes, and so on should be submitted. If you find yourself unable to complete an item by its deadline due to circumstances out of your control, please dialog with your facilitator about this in advance of the deadline (unless it is an emergency which makes this impossible, of course). We may request additional documentation, but are happy to accommodate your situation as much as we are able.

We endeavor to be both reasonable and equitable to everyone, since each person in the course sacrifices much to keep pace with this demanding schedule. If an item is submitted after its deadline without approval, the item will still be reviewed and graded; however, 5 points per day, for a maximum of 20 points, will be deducted from its grade.

Life Impacting Events

While we wish for each person enrolled in the course to enjoy a regular, uninterrupted course term, we recognize that emergencies and other life impacting events can happen during the semester. Examples of such events are car accidents, a death in the family, the loss of a job, and other difficult events. We will do everything we can to support you in the course if this happens and we do have some options. Please reach out to the teaching team as soon as you are able to explain your situation and to open a dialog about your best course options. For some situations, we may be able to offer a flexible schedule to enable you to catch up on the course deliverables. For others, we may be able to offer an incomplete grade and allow you to finish a few items after the course term is over. While we do not systematically require documentation for all situations, we may require it for some at our discretion.

Incompletes, while helpful when the situation merits it, carry some disadvantages as well, especially the fact that those who take incompletes do not have access to peers, facilitators, and live sessions in the same capacity as when the course is running. We prefer to use other options when possible, and rely on incompletes as a last resort. Should a life impacting event occur affecting your ability to proceed with the course, please contact us to open a dialog to explore your options.

Concepts Assignment Grading Rubric

All assignment submissions are evaluated on the quality of the original content, and on how well the content

is expressed.

Your facilitator will grade your assignment submissions with the grading rubric below. When mapping the letter grade to a corresponding number grade, your facilitator will use the following letter-to-number mappings:

A+	Α	A-	B+	В	B-	C+	С	C-	D	F
100	96	92	88	85	82	78	75	72	67	0

To avoid subjectivity and to maintain consistency across facilitator groups, facilitators will use only the letter to number mappings given above, and will not attempt to further distinguish the number grade. For example, if you receive an A for both criteria, then your assignment grade will be a 96, and facilitators will not attempt to distinguish between a 97, 96, or 95. If you receive an A– for both criteria, your assignment grade will be a 92, and facilitators will not attempt to distinguish between a 93, 92, or 91.

	Grade	Qualities Demonstrated by the Assignment Submission
	A+	The content demonstrates exceptional understanding of all relevant subject matter and its inter-relationships. All major relevant issues are thoroughly covered, and all content is very focused and on-topic. There is no known way to improve the content, and there are absolutely no technical or coverage errors present.
Content (70%) Measures the quality of the content in the assignment	А	The content demonstrates exceptional understanding of all relevant subject matter and its inter-relationships. All major relevant issues are thoroughly covered, and all content is very focused and on-topic. At most one insignificant technical or coverage error may be present
	A-	The content demonstrates deep understanding of all relevant subject matter and its inter-relationships. All major relevant issues are covered, and all content is on-topic.
	B+	The content demonstrates understanding of all relevant subject matter and its inter-relationships. Almost all major relevant issues are covered, and the content is at least reasonably on-topic.
	В	The content demonstrates understanding of most relevant subject

		matter and its inter-relationships. Almost all major relevant issues are covered, and all content is at least reasonably on-topic.
	B-	The content demonstrates moderate understanding of much relevant subject matter and its inter-relationships. There is reasonable coverage of major relevant issues, and the content is at least reasonably on-topic.
	C+	The content demonstrates some understanding of relevant subject matter and its inter-relationships. Some major relevant issues are covered, and at least some content is on-topic.
	С	The content demonstrates understanding of a small portion of the relevant subject matter and its inter-relationships. Some major relevant issues are covered, and at least a small portion of the content is ontopic.
	C-	The content demonstrates little understanding of and insight into the relevant subject matter and its inter-relationships. A small portion of the major relevant issues are covered. The focus of the content may be off topic or on insubstantial or secondary topics
	D	The content demonstrates almost no understanding of or insight into the relevant subject matter and its inter-relationships. Almost none of the major relevant issues are covered, and the content may be almost entirely off-topic.
	F	The content demonstrates no understanding of or insight into the relevant subject matter and its inter-relationships. No major relevant issues are covered, and the content is entirely off-topic.
Exposition (30%) Measures how well the content is expressed	A+	The presentation of all ideas and designs is exceptionally clear and persuasive; the entire submission is exceptionally organized. There is no known way to improve the clarity or organization of the submission.
	Α	The presentation of all ideas and designs is exceptionally clear and persuasive; the entire submission is exceptionally organized. There may be at most one insignificant way to improve the clarity or organization of the submission.

A-	The presentation of all ideas and designs is very clear and persuasive; the entire submission is very organized.
B+	The presentation of all ideas and designs is clear and persuasive; the entire submission is organized.
В	The presentation of most ideas and designs is clear and persuasive; most of the submission is organized.
В-	The presentation of most ideas and designs is generally clear; most of the submission is reasonably organized.
C+	Some parts of the submission are hard to understand; some parts are disorganized.
С	About half of the submission is hard to understand; about half is disorganized.
C-	Most parts of the submission are hard to understand; most parts are disorganized.
D	Almost all of the submission is hard to understand and disorganized.
F	The entire submission is hard to understand and disorganized.

Lab Grading Rubric

All lab submissions are evaluated on the correctness and completeness of the answers and answer justifications, as well as the applicability and correct implementation of the methodologies used to derive the answers.

Your facilitator will grade your assignment submissions with the grading rubric below. When mapping the letter grade to a corresponding number grade, your facilitator will use the following letter-to-number mappings:

A+	Α	A-	B+	В	B-	C+	С	C-	D	F
100	96	92	88	85	82	78	75	72	67	0

To avoid subjectivity and to maintain consistency across facilitator groups, facilitators will use only the letter to number mappings given above, and will not attempt to further distinguish the number grade. For example, if you receive an A, your lab grade will be a 96, and facilitators will not attempt to distinguish between a 97, 96, or 95. If you receive an A–, your lab grade will be a 92, and facilitators will not attempt to distinguish between a 93, 92, or 91.

The table below summarizes the qualities the lab submission must demonstrate to be assigned the corresponding grade.

	Letter Grade	Qualities Demonstrated by the Lab Submission
Answers and Methodology Measures the correctness and completeness of the answers and methodology used for lab steps	A+	The answers, and answer justifications where required, are entirely complete and correct for all steps. The methodologies used to derive the answers are entirely applicable to the given problems, and are implemented correctly, for all steps. There are absolutely no technical or other errors present.
	Α	One insignificant technical or other error is present, but otherwise the answers, and answer justifications where required, are entirely complete and correct for all steps. Excluding the insignificant error, the methodologies used to derive the answers are entirely applicable to the given problems, and are implemented correctly, for all steps.
	A-	One or two technical or other errors are present, but otherwise the answers, and answer justifications where required, are entirely complete and correct for all steps. Excluding the one or two errors, the methodologies used to derive the answers are entirely applicable to the given problems, and are implemented correctly, for all steps.
	B+	The answers, and answer justifications where required, are complete and correct for most steps. Likewise, the methodologies used to derive the answers are applicable to the given problems, and are implemented correctly, for most steps.
	В	The answers are correct or almost correct for most steps. Some answer justifications may be missing or incorrect, but most are

	present and correct where required. The methodologies used to derive the answers are applicable and implemented correctly for most steps.
В-	The answers, and answer justifications where required, are complete and correct for about ¾ of the steps. Likewise, the methodologies used to derive the answers are applicable to the given problems, and are implemented correctly, for about ¾ of the steps.
C+	The answers are correct or almost correct for about ¾ of the steps. Some answer justifications may be missing or incorrect. The methodologies used to derive the answers are applicable to the given problems, and are implemented correctly, for about ¾ of the steps.
С	The answers for about half of the steps are either missing or incorrect. Likewise, the methodologies used for about half of the steps are either inapplicable to the given problem, or are implemented incorrectly. Some answer justifications are missing or incorrect where required.
C-	The answers for most of the steps are either missing or incorrect. Likewise, the methodologies used for most of the steps are either inapplicable to the given problem, or are implemented incorrectly. Some answer justifications are missing or incorrect where required.
D	The answers for almost all of the steps are either missing or incorrect. Likewise, the methodologies used for almost all of the steps are either inapplicable to the given problem, or are implemented incorrectly. Some answer justifications are missing or incorrect where required.
F	The answers for virtually all of the steps are either missing or incorrect. Likewise, the methodologies used for virtually all of the steps are either inapplicable to the given problem, or are implemented incorrectly. Some or all answer justifications are missing or incorrect where required.

Quiz Instructions

You will have access to the quiz at the beginning of the module. However you should not access the quiz until you have completed all learning activities for the module and are prepared to meet the objectives for that module. The quiz closes the second morning of the following module at 6:00 AM ET. If you miss the deadline contact your facilitator immediately.

Quiz Details

- You can access the quiz details from the assessments menu.
- You will have 105 minutes to complete the quiz. If you should exit the quiz and re-enter at a later time
 the clock is still running during the time you had left the quiz.
- Each quiz has 20 choose-multiple and multiple-choice questions.
- There is a 21st question (worth 0 points) where you may optionally provide comments. These
 comments will be reviewed by your facilitator and considered when he/she grades the quiz. This is an
 opportunity for you to let us know if you feel that a certain question or answer had some ambiguity, or
 you want to clarify your choice for a certain question.
- Not every student will have the same identical quiz questions. The quiz is generated for each student from a large question pool.
- The order of all questions and answers is randomized.
- The points for each question are shown.
- The quiz questions will display one at a time on your screen.
- You may skip over questions and revisit them in any order.

Also note:

- You can take each quiz only once.
- You will be able to continue to save answers to questions after the time has expired, but any late
 answers will be time stamped and marked as late. This will allow us to grade your quiz fairly in the
 event that technical difficulties occur while you take your quiz.
- Click only the radio button/check box to choose an answer. Clicking in white space around the
 question choice can sometimes select that choice.

How to Handle Technical Difficulties

If you experience technical issues with your quiz, sometimes you will be able to continue simply by connecting to Blackboard using a different web browser, and then continuing the quiz. This is because your web browser may be in a problematic state. You can use one of Internet Explorer, Firefox, Google Chrome, Safari, or Opera. This is an easy workaround to try that will resolve many technical quiz issues.

If using a different browser does not resolve your issue, as would be the case with an internet connectivity problem, please complete the quiz as soon as you regain access to it, giving yourself only 75 minutes of total working time. You would do this by subtracting out any lost time due to the technical issue from the quiz timer. Though the quiz timer still runs during technical issues, going over 75 minutes will not prevent you from completing the quiz. After you complete your quiz, please email your facilitator immediately explaining the issue, and we will verify your story with the logs provided within Blackboard, which show us exactly which question was accessed and the time spent on each question. Stories that cannot be corroborated with the Blackboard logs will not be accepted.

Saving Answers

- To answer a multiple choice question, select the appropriate choice from the list below the question.
- When you have completed your response, click "Save Answer" at the top of the question.
- · As you proceed through the exam, you can go back and edit previous responses that you saved.
- A timer is displayed above the questions tracking the remaining time available.
- You will see question number buttons above questions. You will need to click on "Question Completion Status" to see the question numbers. You can use these buttons to navigate from question to question at any time.
- When you have completed all answers, go to the last question of the exam and click the "Save and Submit" button.

Other Questions

If you have any questions about the quiz please feel free to contact your facilitator.

Technical Support

Assistance with course-related technical problems is provided by the IS&T Help Center. To ensure the fastest possible response, please fill out the online form using the link below.

	IT Help Center Support
Email	ithelp@bu.edu Please use "BB Learn Question" in the subject line
Web	http://www.bu.edu/help/tech/learn/
Phone	(888) 243-4596

Academic Conduct Policy

Please visit Metropolitan College's website for the full text of the department's Academic Conduct Code.

A Definition of Plagiarism

"The academic counterpart of the bank embezzler and of the manufacturer who mislabels products is the plagiarist: the student or scholar who leads readers to believe that what they are reading is the original work of the writer when it is not. If it could be assumed that the distinction between plagiarism and honest use of sources is perfectly clear in everyone's mind, there would be no need for the explanation that follows; merely the warning with which this definition concludes would be enough. But it is apparent that sometimes people of goodwill draw the suspicion of guilt upon themselves (and, indeed, are guilty) simply because they are not aware of the illegitimacy of certain kinds of "borrowing" and of the procedures for correct identification of materials other than those gained through independent research and reflection."

"The spectrum is a wide one. At one end there is a word-for-word copying of another's writing without enclosing the copied passage in quotation marks and identifying it in a footnote, both of which are necessary. (This includes, of course, the copying of all or any part of another student's paper.) It hardly seems possible that anyone of college age or more could do that without clear intent to deceive. At the other end there is the almost casual slipping in of a particularly apt term which one has come across in reading and which so aptly expresses one's opinion that one is tempted to make it personal property."

"Between these poles there are degrees and degrees, but they may be roughly placed in two groups. Close to outright and blatant deceit-but more the result, perhaps, of laziness than of bad intent-is the patching together of random jottings made in the course of reading, generally without careful identification of their source, and then woven into the text, so that the result is a mosaic of other people's ideas and words, the writer's sole contribution being the cement to hold the pieces together. Indicative of more effort and, for that reason, somewhat closer to honest, though still dishonest, is the paraphrase, and abbreviated (and often skillfully prepared) restatement of someone else's analysis or conclusion, without acknowledgment that another person's text has been the basis for the recapitulation."

The paragraphs above are from H. Martin and R. Ohmann, *The Logic and Rhetoric of Exposition, Revised Edition.* Copyright 1963, Holt, Rinehart and Winston.

Academic Conduct Code

I. Philosophy of Discipline

The objective of Boston University in enforcing academic rules is to promote a community atmosphere in which learning can best take place. Such an atmosphere can be maintained only so long as every

student believes that his or her academic competence is being judged fairly and that he or she will not be put at a disadvantage because of someone else's dishonesty. Penalties should be carefully determined so as to be no more and no less than required to maintain the desired atmosphere. In defining violations of this code, the intent is to protect the integrity of the educational process.

II. Academic Misconduct

Academic misconduct is conduct by which a student misrepresents his or her academic accomplishments, or impedes other students' opportunities of being judged fairly for their academic work. Knowingly allowing others to represent your work as their own is as serious an offense as submitting another's work as your own.

III. Violations of this Code

Violations of this code comprise attempts to be dishonest or deceptive in the performance of academic work in or out of the classroom, alterations of academic records, alterations of official data on paper or electronic resumes, or unauthorized collaboration with another student or students. Violations include, but are not limited to:

- A. **Cheating on examination**. Any attempt by a student to alter his or her performance on an examination in violation of that examination's stated or commonly understood ground rules.
- B. **Plagiarism.** Representing the work of another as one's own. Plagiarism includes but is not limited to the following: copying the answers of another student on an examination, copying or restating the work or ideas of another person or persons in any oral or written work (printed or electronic) without citing the appropriate source, and collaborating with someone else in an academic endeavor without acknowledging his or her contribution. Plagiarism can consist of acts of commission-appropriating the words or ideas of another-or omission failing to acknowledge/document/credit the source or creator of words or ideas (see below for a detailed definition of plagiarism). It also includes colluding with someone else in an academic endeavor without acknowledging his or her contribution, using audio or video footage that comes from another source (including work done by another student) without permission and acknowledgement of that source.
- C. Misrepresentation or falsification of data presented for surveys, experiments, reports, etc., which includes but is not limited to: citing authors that do not exist; citing interviews that never took place, or field work that was not completed.
- D. **Theft of an examination**. Stealing or otherwise discovering and/or making known to others the contents of an examination that has not yet been administered.
- E. **Unauthorized communication during examinations**. Any unauthorized communication may be considered prima facie evidence of cheating.
- F. Knowingly allowing another student to represent your work as his or her own. This includes providing a copy of your paper or laboratory report to another student without the explicit permission of the instructor(s).

- G. Forgery, alteration, or knowing misuse of graded examinations, quizzes, grade lists, or official records of documents, including but not limited to transcripts from any institution, letters of recommendation, degree certificates, examinations, quizzes, or other work after submission.
- H. Theft or destruction of examinations or papers after submission.
- Submitting the same work in more than one course without the consent of instructors.
- J. Altering or destroying another student's work or records, altering records of any kind, removing materials from libraries or offices without consent, or in any way interfering with the work of others so as to impede their academic performance.
- K. Violation of the rules governing teamwork. Unless the instructor of a course otherwise specifically provides instructions to the contrary, the following rules apply to teamwork: 1. No team member shall intentionally restrict or inhibit another team member's access to team meetings, team work-in-progress, or other team activities without the express authorization of the instructor. 2. All team members shall be held responsible for the content of all teamwork submitted for evaluation as if each team member had individually submitted the entire work product of their team as their own work.
- L. Failure to sit in a specifically assigned seat during examinations.
- M. Conduct in a professional field assignment that violates the policies and regulations of the host school or agency.
- N. Conduct in violation of public law occurring outside the University that directly affects the academic and professional status of the student, after civil authorities have imposed sanctions.
- O. Attempting improperly to influence the award of any credit, grade, or honor.
- P. Intentionally making false statements to the Academic Conduct Committee or intentionally presenting false information to the Committee.
- Q. Failure to comply with the sanctions imposed under the authority of this code.

Important Message on Final Exams

Dear Boston University Computer Science Online Student,

As part of our ongoing efforts to maintain the high academic standard of all Boston University programs, including our online MSCIS degree program, the Computer Science Department at Boston University's Metropolitan College requires that each of the online courses includes a proctored final examination.

By requiring proctored finals, we are ensuring the excellence and fairness of our program. The final exam is administered online, and the access will be available at the exam sites.

Specific information regarding final-exam scheduling will be provided approximately two weeks into the course. This early notification is being given so that you will have enough time to plan for where you will take the final exam.

I know that you recognize the value of your Boston University degree and that you will support the efforts of the University to maintain the highest standards in our online degree program.

Thank you very much for your support with this important issue.

Regards,

Professor Lou Chitkushev, Ph.D.

Associate Dean for Academic Affairs

Boston University Metropolitan College

Microsoft Imagine for Academic Institutions

Metropolitan College is a member of Microsoft Imagine for Academic Institutions (formerly DreamSpark), a Microsoft program that supports technical education by providing access to Microsoft software for learning, teaching, and research purposes. Our membership allows faculty and students currently enrolled in MET courses to obtain certain Microsoft products free of charge. All MET students are granted access to download the software for the duration of their study at MET College.

FAQ and basic information are at: http://www.bu.edu/metit/hw-and-sw/msdn-academic-alliance-software-center/.

Who's Who: Roles and Responsibilities

You will meet many BU people in this course and program. Some of these people you will meet online, and some you will communicate with by email and telephone. There are many people behind the scenes, too, including instructional designers, faculty who assist with course preparation, and video and animation specialists.

People in Your Online Course in Addition to Your Fellow Students

Your Facilitator. Our classes are divided into small groups, and each group has its own facilitator. We carefully select and train our facilitators for their expertise in the subject matter and their excellence in teaching. Your facilitator is responsible for stimulating discussions in pedagogically useful areas, for answering your questions, and for grading homework assignments, discussions, term projects, and any manually graded quiz or final-exam questions. If you ask your facilitator a question by email, you should get a response within 24 hours, and usually faster. If you need a question answered urgently, post your question to one of the urgent help topics, where everyone can see it and answer it.

Your Professor. The professor for your course has primary responsibility for the course. If you have any questions that your facilitator doesn't answer quickly and to your satisfaction, then send your professor an email in the course, with a cc to your facilitator so that your facilitator is aware of your question and your professor's response.

Your Faculty and Student Support Administrator, Jeff Behn. Jeff is here to ensure you have a positive online experience. You will receive emails and announcements from him throughout the semester. Jeff represents Boston University's university services and works for the Office of Distance Education. He prepares students for milestones such as course launch, final exams, and course evaluations. He is a resource to both students and faculty. For example, he can direct your university questions and concerns to the appropriate party. He also handles general questions regarding Online Campus functionality for students, faculty, and facilitators, but he does not provide tech support. He is enrolled in all classes and can be contacted within the course through Online Campus email as it is running. You can also contact him by external email at jeffbehn@bu.edu or call (617) 358-1985.

People Not in Your Online Course

Although you will not normally encounter the following people in your online course, they are central to the program. You may receive emails or phone calls from them, and you should feel free to contact them.

Your Computer Science Department Online Program Coordinator, Peter Mirza. Peter administers the academic aspects of the program, including admissions and registration. You can ask him questions about the program, registration, course offerings, graduation, or any other program-related topic. He can be reached at metcsol@bu.edu or (617) 353-2566.

Your Computer Science Department Program Manager, Kim Richards. Kim is responsible for administering most aspects of the Computer Science Department. You can reach Kim at kimrich@bu.edu or (617) 353-2566.

Andrew Gorlin, Academic Advisor. Reviews requests for transfer credits and waivers. Advises students on which courses to take to meet their career goals. You can reach Andrew at asgorlin@bu.edu, or (617)-353-2566.

Professor Anatoly Temkin, Computer Science Department Chairman. You can reach Professor Temkin at temkin@bu.edu or at 617-353-2566.

Professor Lou T. Chitkushev, Associate Dean for Academic Affairs, Metropolitan College. Dr.

Chitkushev is responsible for the academic programs of Metropolitan College. Contact Professor Chitkushev with any issues that you feel have not been addressed adequately. The customary issue-escalation sequence after your course facilitator and course faculty is Professor Temkin, and then Professor Chitkushev.

Professor Tanya Zlateva, Metropolitan College Dean Dr. Zlateva is responsible for the quality of all the academic programs at Boston University Metropolitan College.

Disability Services

In accordance with University policy, every effort will be made to accommodate unique and special needs of students with respect to speech, hearing, vision, or other disabilities. Any student who feels he or she may

need an accommodation for a documented disability should contact the Office of Disability Services at (617) 353-3658 or at access@bu.edu for review and approval of accommodation requests.

Netiquette

The Office of Distance Education has produced a netiquette guide to help you understand the potential impact of your communication style.

Before posting to any discussion forum, sending email, or participating in any course or public area, please consider the following:



Ask Yourself...

- How would I say this in a face-to-face classroom or if writing for a newspaper, public blog, or wiki?
- How would I feel if I were the reader?
- · How might my comment impact others?
- Am I being respectful?
- Is this the appropriate area or forum to post what I have to say?

Writing

When you are writing, please follow these rules:

- Stay polite and positive in your communications. You can and should disagree and participate in discussions with vigor; however, when able, be constructive with your comments.
- Proofread your comments before you post them. Remember that your comments are permanent.
- Pay attention to your tone. Without the benefit of facial expressions and body language your intended tone or the meaning of the message can be misconstrued.
- Be thoughtful and remember that classmates' experience levels may vary. You may want to include background information that is not obvious to all readers.
- Stay on message. When adding to existing messages, try to maintain the theme of the comments previously posted. If you want to change the topic, simply start another thread rather than disrupt the current conversation.
- When appropriate, cite sources. When referencing the work or opinions of others, make sure to use correct citations.

Reading

When you are reading your peers' communication, consider the following:

- Respect people's privacy. Don't assume that information shared with you is public; your peers may not want personal information shared. Please check with them before sharing their information.
- Be forgiving of other students' and instructors' mistakes. There are many reasons for typos and misinterpretations. Be gracious and forgive other's mistakes or privately point them out politely.
- If a comment upsets or offends you, reread it and/or take some time before responding.

Important Note

Don't hesitate to let your instructor or your faculty and student support administrator know if you feel others are inappropriately commenting in any forum.

All Boston University students are required to follow academic and behavioral conduct codes. Failure to comply with these conduct codes may result in disciplinary action.

Registration Information and Important Dates

View the drop dates for your course.

Withdraw or drop your course.

- If you are dropping down to zero credits for a semester, please contact your college or academic department.
- Nonparticipation in your online course does not constitute a withdrawal from the class.
- If you are unable to drop yourself on student link please contact your college or academic department.

Technical Support

Experiencing issues with BU websites or Blackboard?

It may be a system-wide problem. Check the BU Information Services & Technology (IS&T) newspage for announcements.

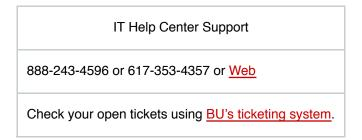
Boston University technical support is available via email (ithelp@bu.edu), the support form, and phone

(888-243-4596). Please note that the IT Help Center has multiple locations. All locations can be reached through the previously mentioned methods. For IT Help Center hours of operation please visit their contact page. For other times, you may still submit a support request via email, phone, or the support form, but your question won't receive a response until the following day. If you aren't calling, it is highly recommended that you submit your support request via the technical-support form as this provides the IS&T Help Center with the best information in order to resolve your issue as quickly as possible.

Examples of issues you might want to request support for include the following:

- Problems viewing or listening to sound or video files
- Problems accessing internal messages
- · Problems viewing or posting comments
- Problems attaching or uploading files for assignments or discussions
- Problems accessing or submitting an assessment

To ensure the fastest possible response, please fill out the online form using the link below:



Navigating Courses

For best results when navigating courses, it is recommended that you use the Mozilla Firefox browser.

The Table of Contents may contain folders. These folders open and close (+ and – signs) and may conceal some pages. To avoid missing content pages, you are advised to use the next- and previous-page buttons (and icons) in the top-right corner of the learning content.

Please also familiarize yourself with the navigation tools, as shown below; these allow you to show and hide both the Course Menu and the Table of Contents on the left. This will be helpful for freeing up screen space when moving through the weekly lecture materials.

Navigation tools for the Table of Contents are shown in the image below:



Clicking on the space between the Course Menu and the Table of Contents allows you to show or hide the Course Menu on the left:



Web Resources/Browser Plug-Ins

To view certain media elements in this course, you will need to have several browser plug-in applications installed on your computer. See the Course Resources page in the syllabus of each individual course for other specific software requirements.

- Check your computer's compatibility by reviewing Blackboard's <u>System Requirements</u>
- Check your browser settings with Blackboard's Connection Test
- Download most recent version of <u>Adobe Flash Player</u>
- Download most recent version of Adobe Acrobat Reader

How to Clear Your Browser Cache

The IT Help Center recommends that you periodically <u>clear your browser cache</u> to ensure that you are viewing the most current content, particularly after course or system updates.

This page is also found within the "How to..." section of the <u>online documentation</u>, which contains a list of some of the most common tasks in Blackboard Learn.

Boston University Metropolitan College