MODULE 5: Photodiodes and VLC

SUMMER CHALLENGE

Electrical Engineering: Smart Lighting

Emre ATES
PhD Candidate
Boston University
ates@bu.edu



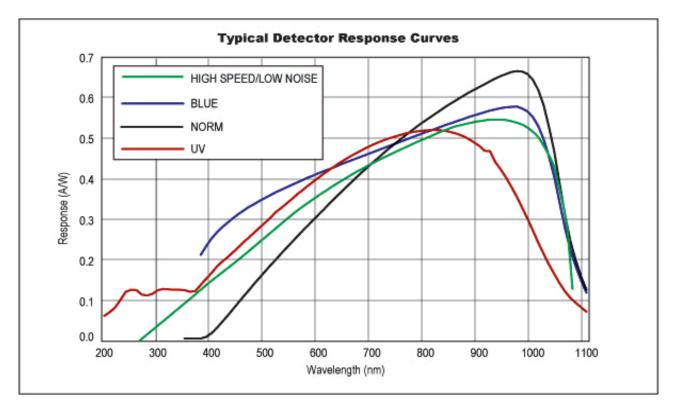
Overview

- Photodiodes
- Integrated Circuits (ICs)
- Visible Light Communication
- Experiment
 - Photodiodes
 - Optical Channel
 - Optical Signaling

Photodiodes




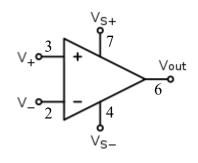
- Current is generated proportional to the received optical power
- Responsivity [A/W] is a function of wavelength

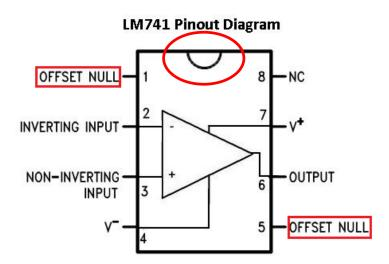


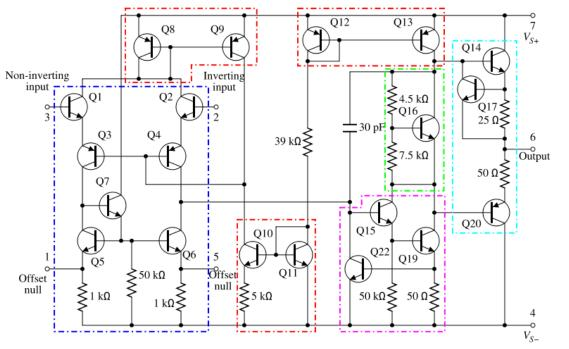


Integrated Circuits





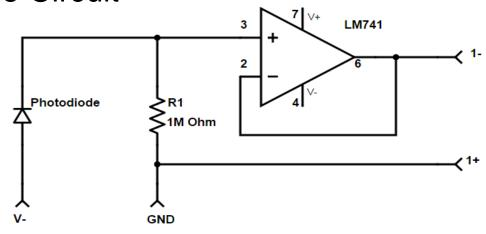




- Current mirrors (red)
- Differential amplifier (blue)
- Gain stage (magenta)
- Voltage level shifter (green)
- Output stage (cyan)

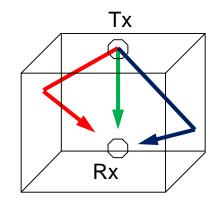
Experiment I

Photodiode Circuit



Optical Channel

- LEDs have an angle dependent emission pattern
- Photodiodes also have an angle dependent response
- Distance relates to signal attenuation
- Multipath attenuates AND adds time dispersion



Experiment II

Optical Signal between PCs

Recap

What did you



today?

